NATIONAL STUDENT CLEARINGHOUSE®

StudentTracker^{sм} for High Schools Aggregate Report

Prepared for SAINT CROIX CENTRAL HIGH SCHOOL

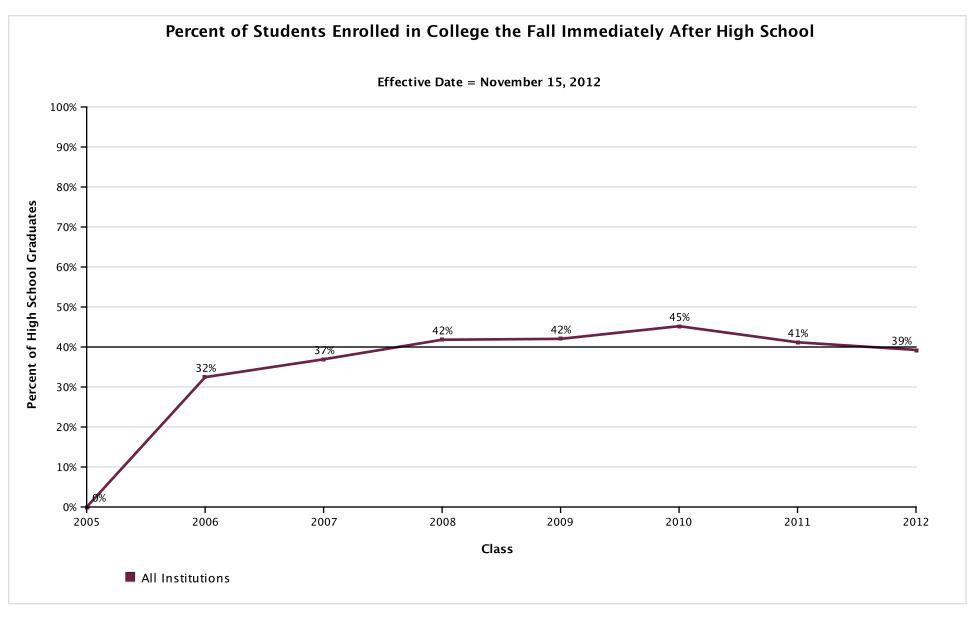
ACT Code: 550120

SAINT CROIX CENTRAL HIGH SCHOOL

Report Run Date: 03/11/2013 11:36 AM

Page 1 of 45

NATIONAL STUDENT CLEARINGHOUSE



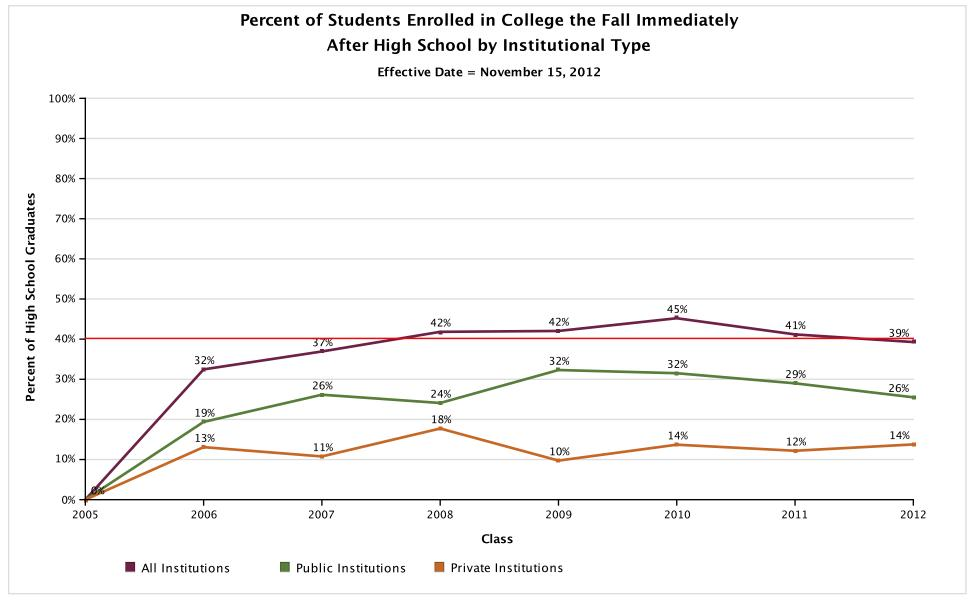
AVG = 40%

SAINT CROIX CENTRAL HIGH SCHOOL

Report Run Date: 03/11/2013 11:36 AM

Page 2 of 45





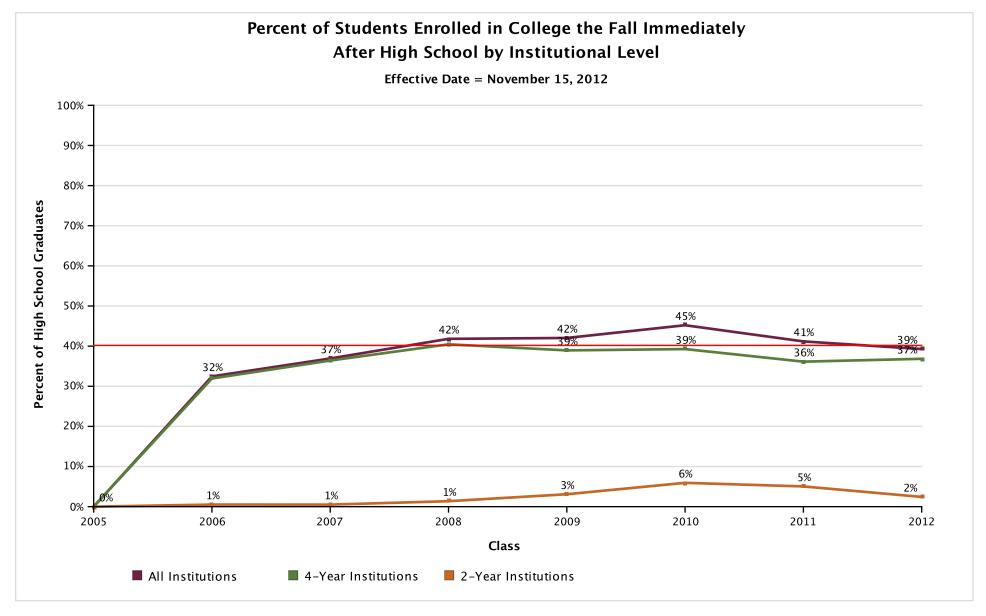
AVG = 40%

SAINT CROIX CENTRAL HIGH SCHOOL

Report Run Date: 03/11/2013 11:36 AM

Page 3 of 45





AVG = 40%

SAINT CROIX CENTRAL HIGH SCHOOL

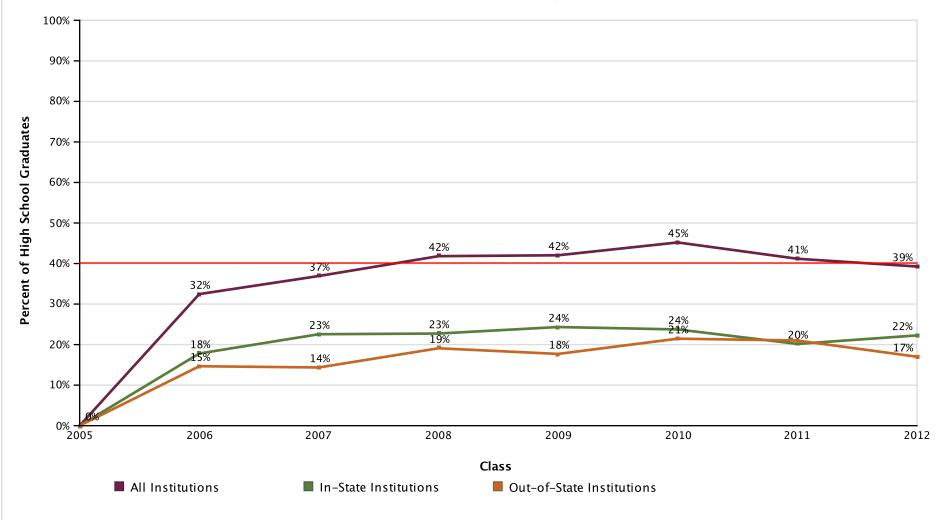
Report Run Date: 03/11/2013 11:36 AM

Page 4 of 45



Percent of Students Enrolled in College the Fall Immediately After High School by Institutional Location

Effective Date = November 15, 2012



AVG = 40%

SAINT CROIX CENTRAL HIGH SCHOOL

Report Run Date: 03/11/2013 11:36 AM

Page 5 of 45



Count of Students Enrolled in College the Fall Immediately After High School

Effective Date = November 15, 2012

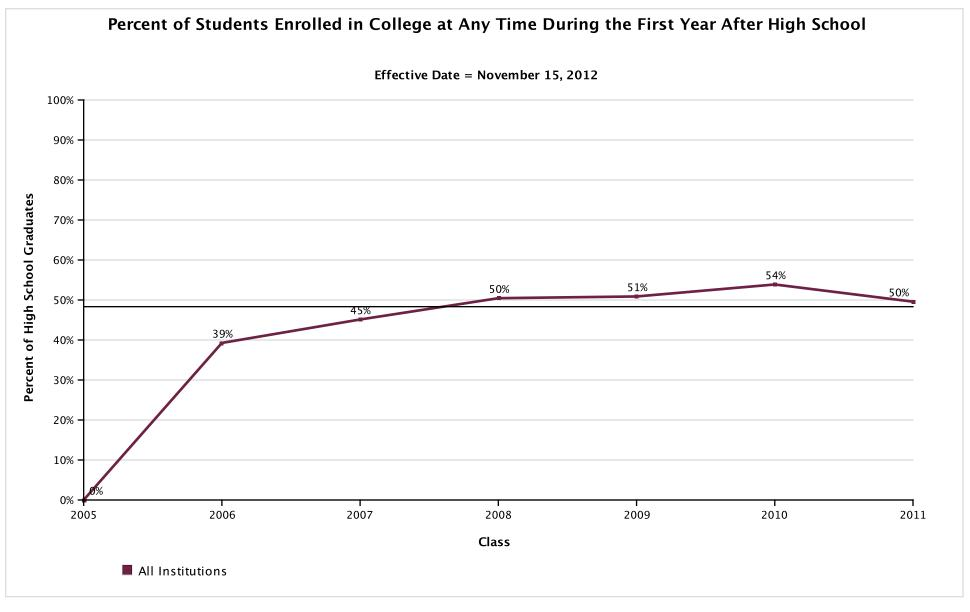
Class of	2005	2006	2007	2008	2009	2010	2011	2012
Total in the Class	5	191	195	220	226	219	238	247
Total Enrolled	0	62	72	92	95	99	98	97
Total in Public	0	37	51	53	73	69	69	63
Total in Private	0	25	21	39	22	30	29	34
Total in 4-Year	0	61	71	89	88	86	86	91
Total in 2-Year	0	1	1	3	7	13	12	6
Total In-State	0	34	44	50	55	52	48	55
Total Out-of-State	0	28	28	42	40	47	50	42

SAINT CROIX CENTRAL HIGH SCHOOL

Report Run Date: 03/11/2013 11:36 AM

Page 6 of 45





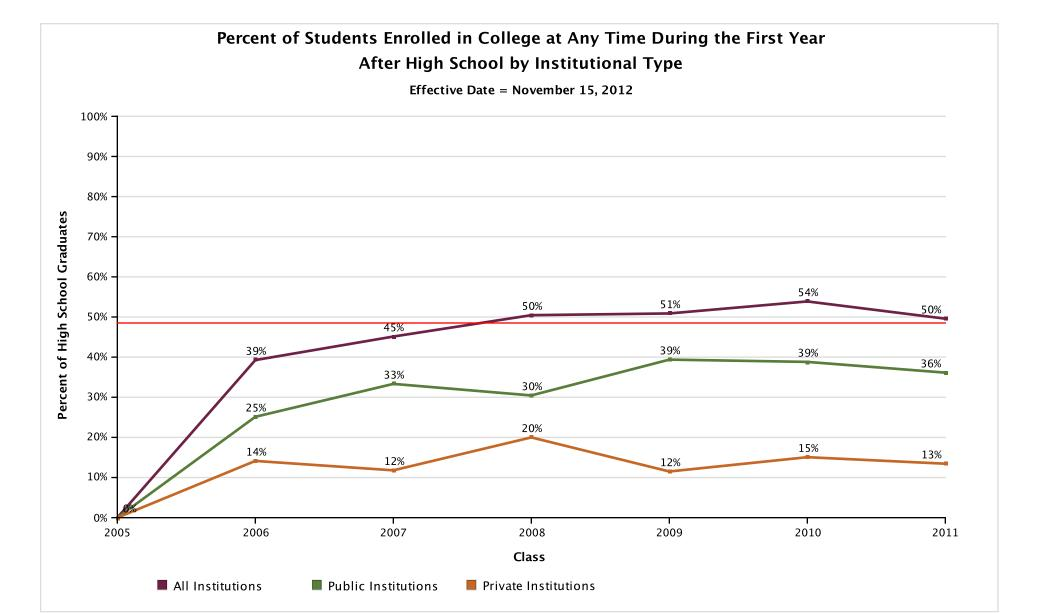
AVG = 48%



Report Run Date: 03/11/2013 11:36 AM

Page 7 of 45





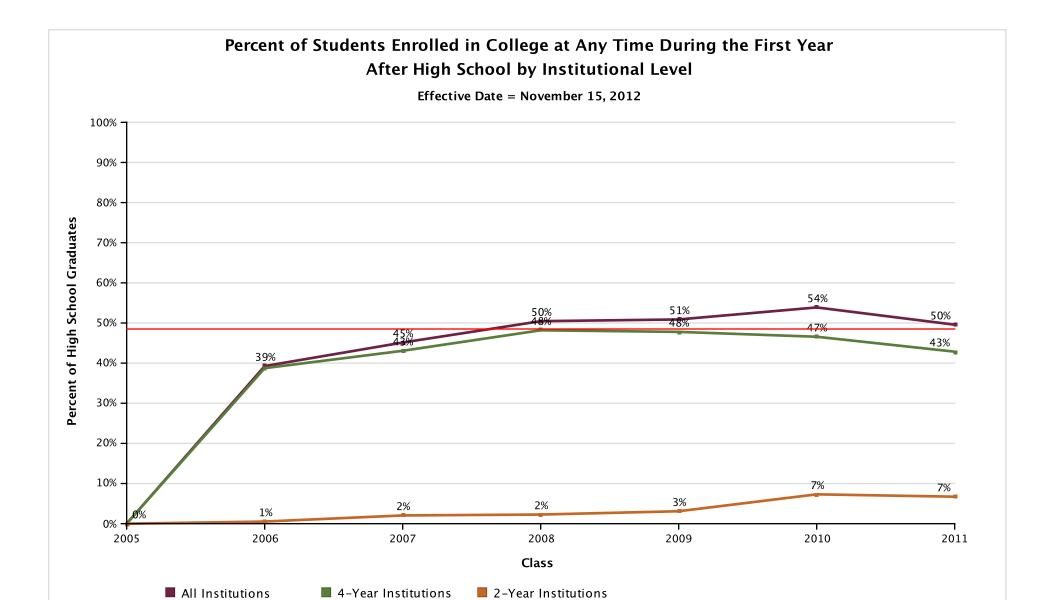
AVG = 48%

SAINT CROIX CENTRAL HIGH SCHOOL

Report Run Date: 03/11/2013 11:36 AM

Page 8 of 45





AVG = 48%

SAINT CROIX CENTRAL HIGH SCHOOL

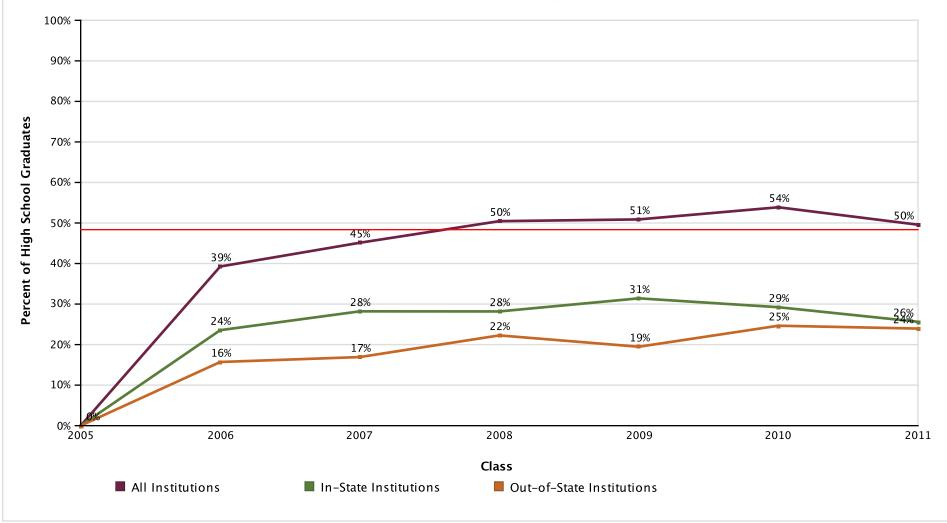
Report Run Date: 03/11/2013 11:36 AM

Page 9 of 45



Percent of Students Enrolled in College at Any Time During the First Year After High School by Institutional Location

Effective Date = November 15, 2012



AVG = 48%

SAINT CROIX CENTRAL HIGH SCHOOL

Report Run Date: 03/11/2013 11:36 AM

Page 10 of 45



Count of Students Enrolled in College at Any Time During the First Year After High School

Effective Date = November 15, 2012

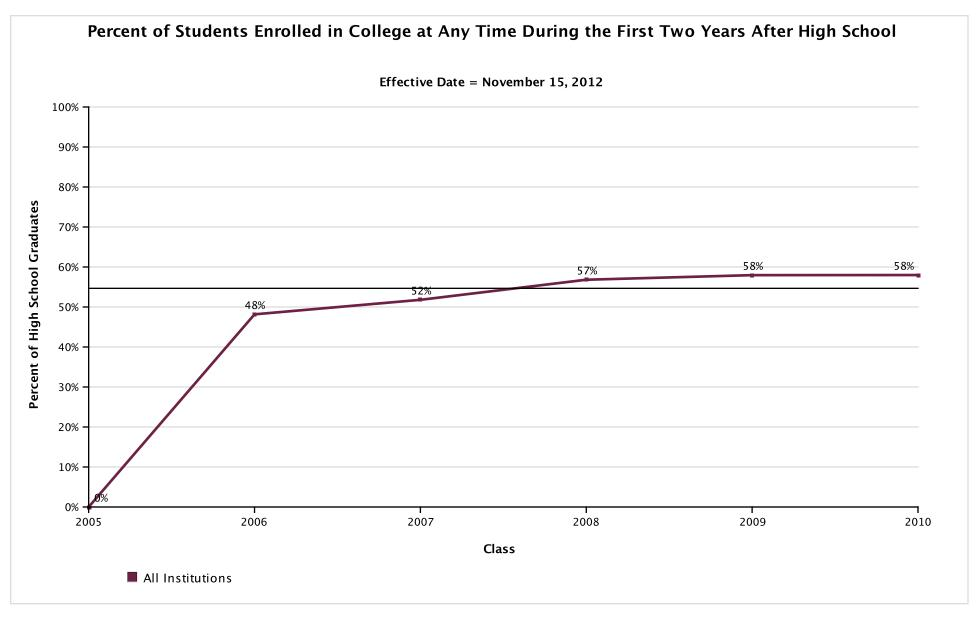
Class of	2005	2006	2007	2008	2009	2010	2011
Total in the Class	5	191	195	220	226	219	238
Total Enrolled	0	75	88	111	115	118	118
Total in Public	0	48	65	67	89	85	86
Total in Private	0	27	23	44	26	33	32
Total in 4-Year	0	74	84	106	108	102	102
Total in 2-Year	0	1	4	5	7	16	16
Total In-State	0	45	55	62	71	64	61
Total Out-Of-State	0	30	33	49	44	54	57

SAINT CROIX CENTRAL HIGH SCHOOL

Report Run Date: 03/11/2013 11:36 AM

Page 11 of 45





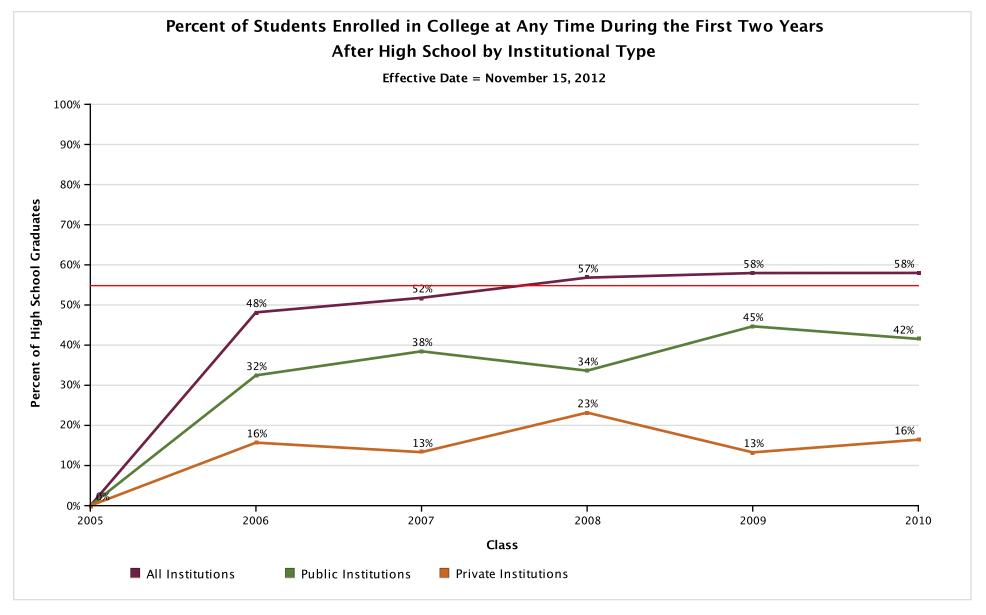
AVG = 55%



Report Run Date: 03/11/2013 11:36 AM

Page 12 of 45





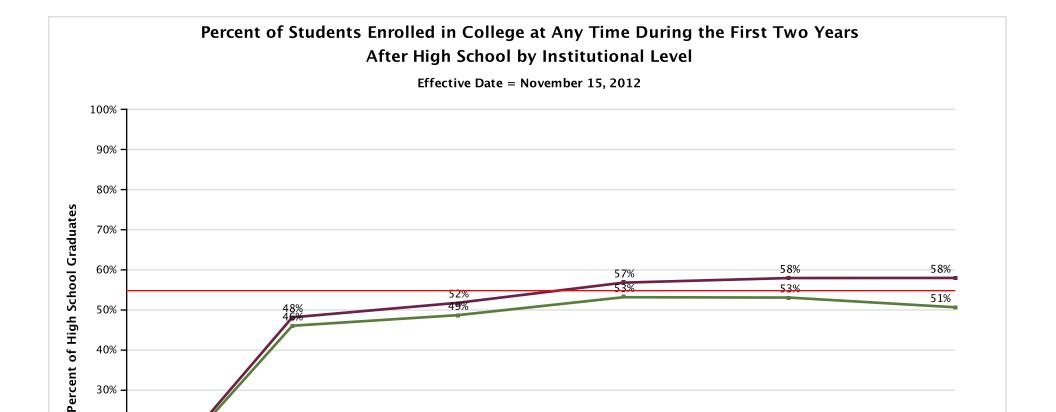
AVG = 55%

SAINT CROIX CENTRAL HIGH SCHOOL

Report Run Date: 03/11/2013 11:36 AM

Page 13 of 45





AVG = 55%

Class

2-Year Institutions

3%

2007

■ 4-Year Institutions

4%

2008

SAINT CROIX CENTRAL HIGH SCHOOL

■ All Institutions

2%

2006

Report Run Date: 03/11/2013 11:36 AM

Page 14 of 45

20%

10%

2005



7%

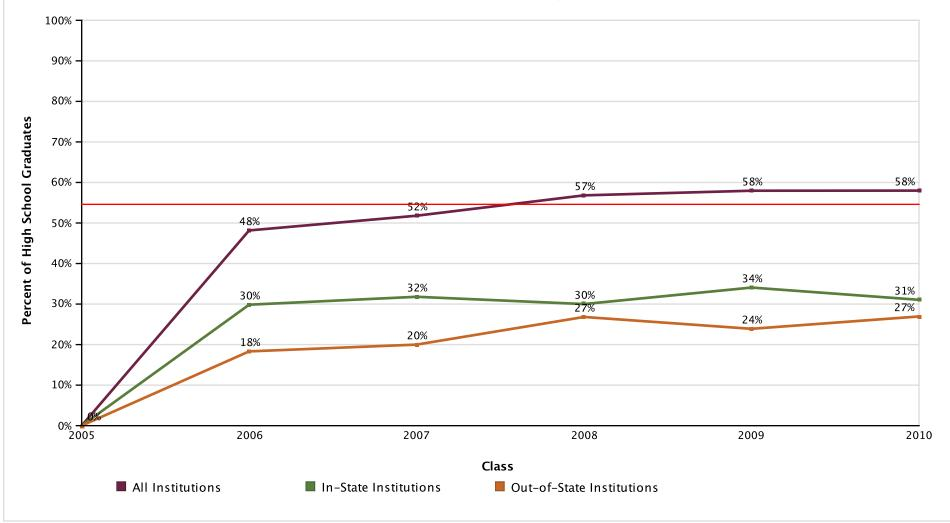
2010

5%

2009

Percent of Students Enrolled in College at Any Time During the First Two Years After High School by Institutional Location

Effective Date = November 15, 2012



AVG = 55%

SAINT CROIX CENTRAL HIGH SCHOOL

Report Run Date: 03/11/2013 11:36 AM

Page 15 of 45



Count of Students Enrolled in College at Any Time During the First Two Years After High School

Effective Date = November 15, 2012

Class of	2005	2006	2007	2008	2009	2010
Total in the Class	5	191	195	220	226	219
Total Enrolled	0	92	101	125	131	127
Total in Public	0	62	75	74	101	91
Total in 4-Year	0	88	95	117	120	111
Total in Private	0	30	26	51	30	36
Total in 2-Year	0	4	6	8	11	16
Total In-State	0	57	62	66	77	68
Total Out-of-State	0	35	39	59	54	59

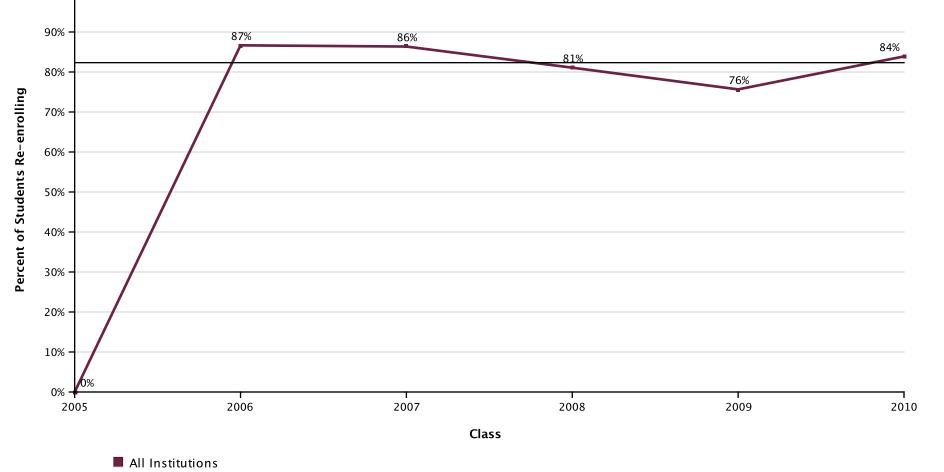
SAINT CROIX CENTRAL HIGH SCHOOL

Report Run Date: 03/11/2013 11:36 AM

Page 16 of 45



Percent of Students Enrolled in College the First Year After High School Who Returned for a Second Year (Freshman to Sophomore Persistence) Effective Date = November 15, 2012



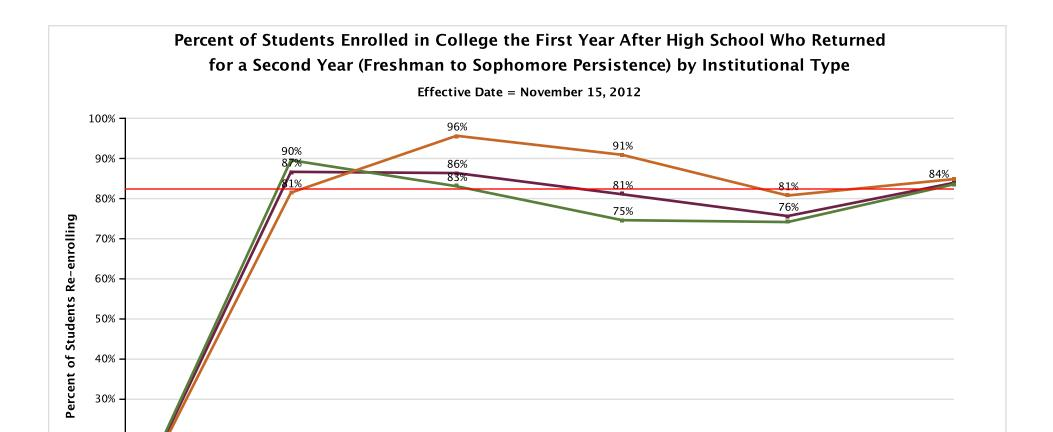
AVG = 82%

SAINT CROIX CENTRAL HIGH SCHOOL

Report Run Date: 03/11/2013 11:36 AM

Page 17 of 45







2007

■ Public Institutions

SAINT CROIX CENTRAL HIGH SCHOOL

■ All Institutions

2006

Report Run Date: 03/11/2013 11:36 AM

Page 18 of 45

20%

10%

0% 2005



2010

©2012 National Student Clearinghouse. All rights reserved.

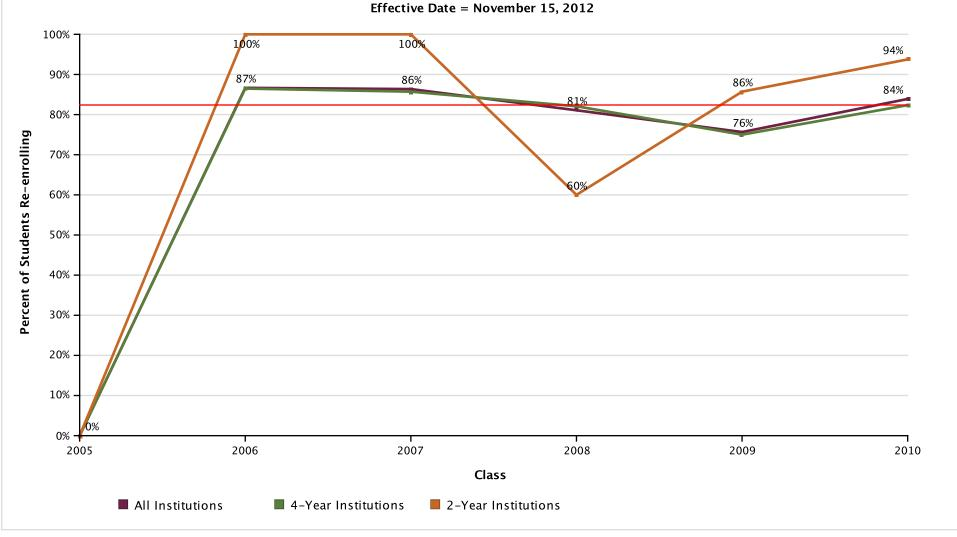
2009

Class

Private Institutions

2008

Percent of Students Enrolled in College the First Year After High School Who Returned for a Second Year (Freshman to Sophomore Persistence) by Institutional Level



AVG = 82%

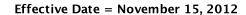
SAINT CROIX CENTRAL HIGH SCHOOL

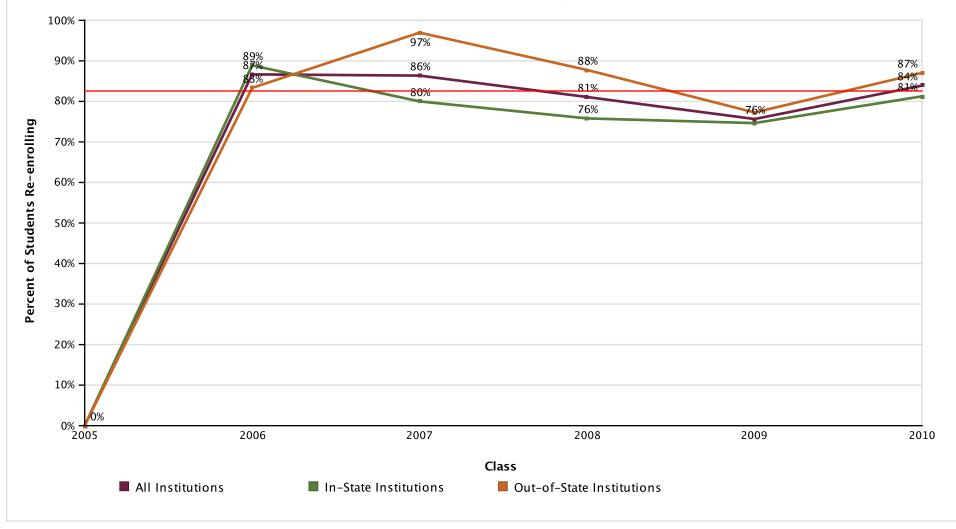
Report Run Date: 03/11/2013 11:36 AM

Page 19 of 45



Percent of Students Enrolled in College the First Year After High School Who Returned for a Second Year (Freshman to Sophomore Persistence) by Institutional Location





AVG = 82%

SAINT CROIX CENTRAL HIGH SCHOOL

Report Run Date: 03/11/2013 11:36 AM

Page 20 of 45



Count of Students Enrolled in College the First Year After High School Who Returned for a Second Year (Freshman to Sophomore Persistence)

Effective Date = November 15, 2012

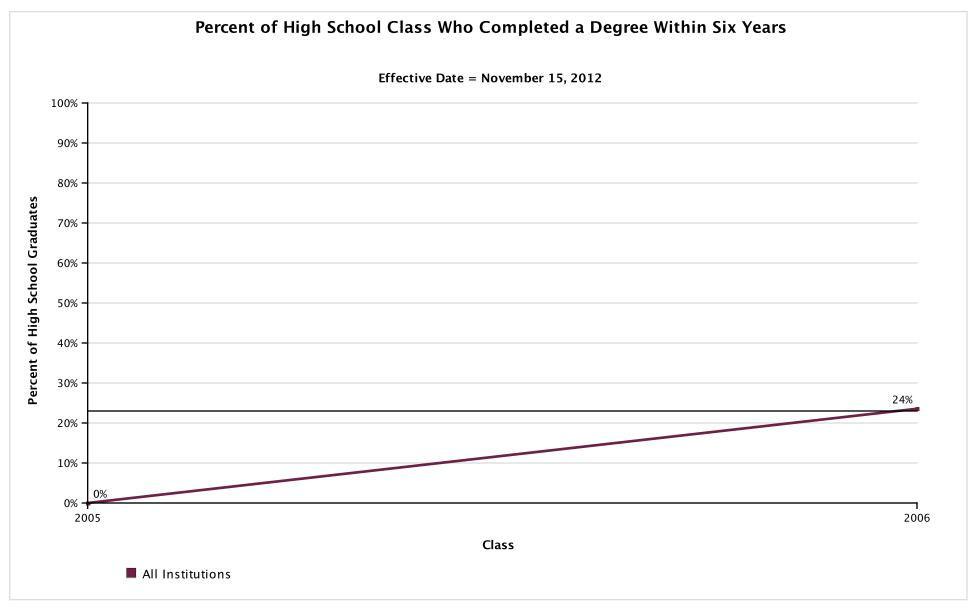
Class of	2005	2006	2007	2008	2009	2010
Total in the Class	5	191	195	220	226	219
Enrolled Anywhere 1st Year	0	75	88	111	115	118
Enrolled Anywhere 2nd Year	0	65	76	90	87	99
In Public 1st Year	0	48	65	67	89	85
Enrolled Anywhere 2nd Year	0	43	54	50	66	71
In Private 1st Year	0	27	23	44	26	33
Enrolled Anywhere 2nd Year	0	22	22	40	21	28
In 4-Year 1st Year	0	74	84	106	108	102
Enrolled Anywhere 2nd Year	0	64	72	87	81	84
In 2-Year 1st Year	0	1	4	5	7	16
Enrolled Anywhere 2nd Year	0	1	4	3	6	15
In-State 1st Year	0	45	55	62	71	64
Enrolled Anywhere 2nd Year	0	40	44	47	53	52
Out-of-State 1st Year	0	30	33	49	44	54
Enrolled Anywhere 2nd Year	0	25	32	43	34	47

SAINT CROIX CENTRAL HIGH SCHOOL

Report Run Date: 03/11/2013 11:36 AM

Page 21 of 45





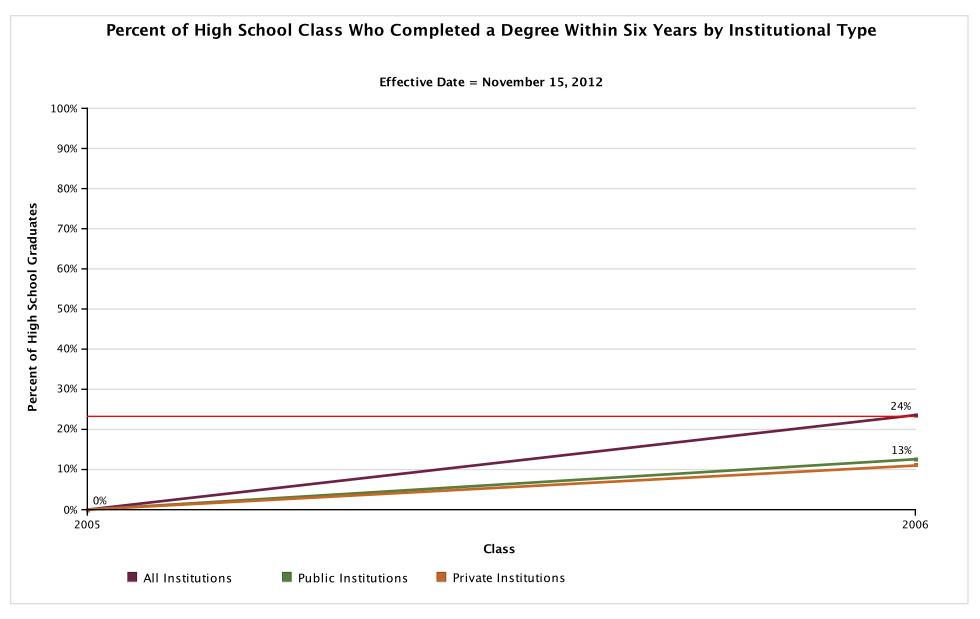
AVG = 23%



Report Run Date: 03/11/2013 11:36 AM

Page 22 of 45





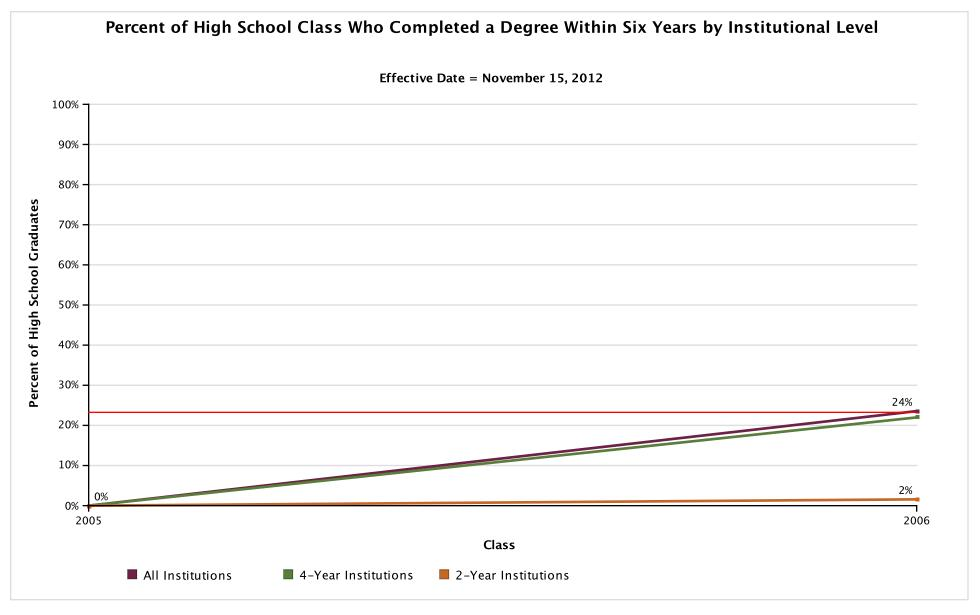
AVG = 23%



Report Run Date: 03/11/2013 11:36 AM

Page 23 of 45





AVG = 23%



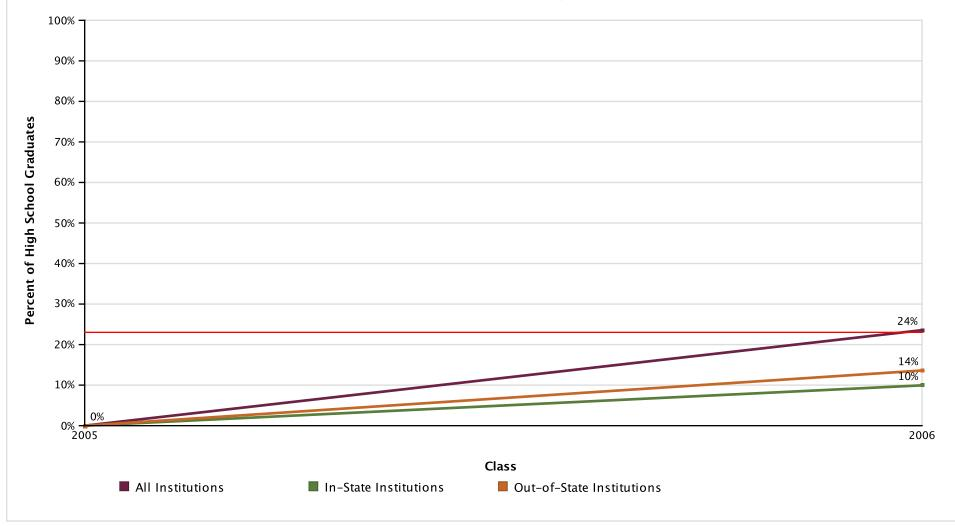
Report Run Date: 03/11/2013 11:36 AM

Page 24 of 45



Percent of High School Class Who Completed a Degree Within Six Years by Institutional Location





AVG = 23%

SAINT CROIX CENTRAL HIGH SCHOOL

Report Run Date: 03/11/2013 11:36 AM

Page 25 of 45



Count of High School Graduates with a College Degree

Effective Date = November 15, 2012

Class of	2005	2006
Total in the Class	5	191
Total With a Degree	0	45
Total from Public	0	24
Total from Private	0	21
Total from 4-Year	0	42
Total from 2-Year	0	3
Total In-State	0	19
Total Out-Of-State	0	26

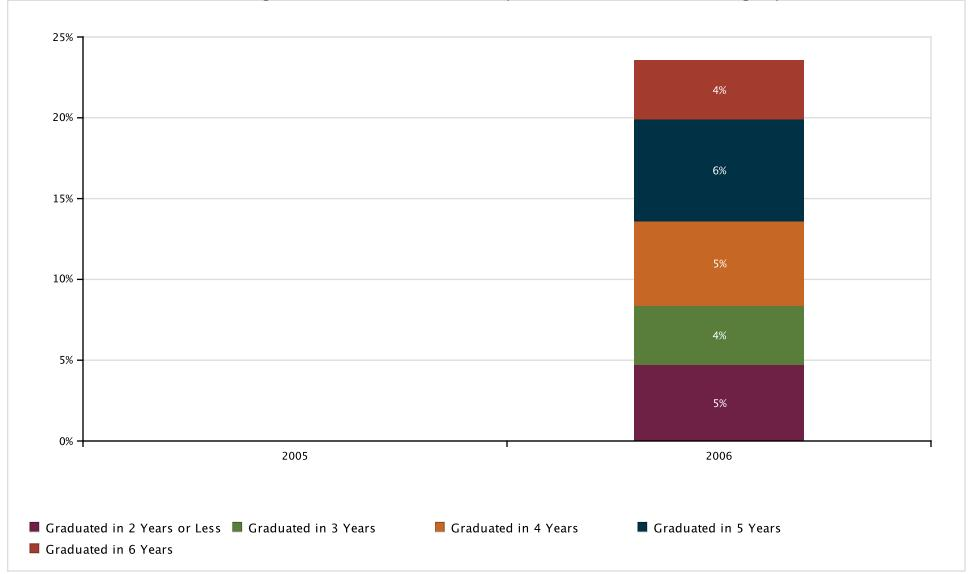
SAINT CROIX CENTRAL HIGH SCHOOL

Report Run Date: 03/11/2013 11:36 AM

Page 26 of 45



Time to College Graduation Within Six Years (Associate's, Bachelor's and Higher)



SAINT CROIX CENTRAL HIGH SCHOOL

Report Run Date: 03/11/2013 11:36 AM

Page 27 of 45



Count of Time to College Graduation within Six Years

Class of	2005	2006
Total In the Class	5	191
Graduated in 2 Years or Less	0	9
Graduated in 3 Years	0	7
Graduated in 4 Years	0	10
Graduated in 5 Years	0	12
Graduated in 6 Years	0	7

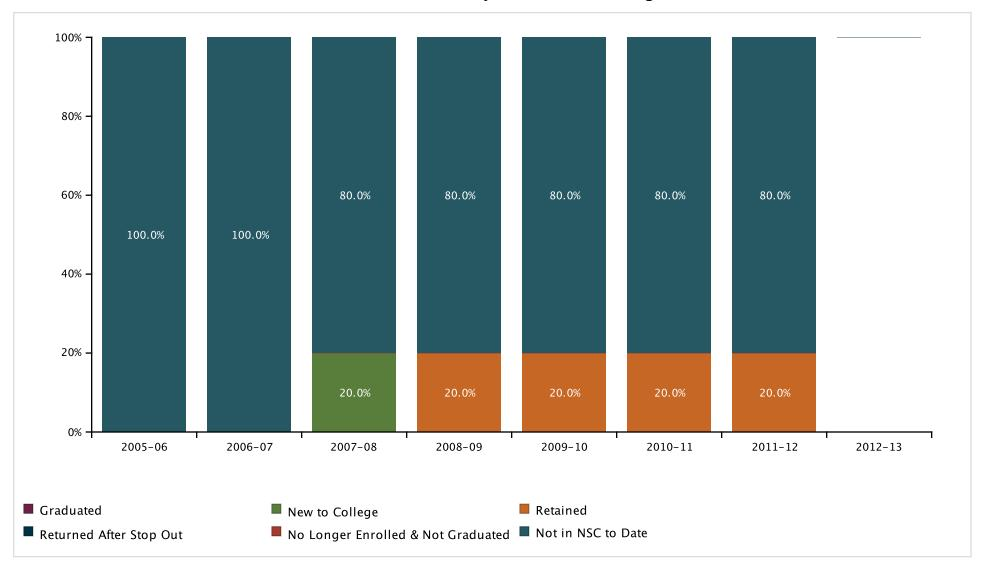
SAINT CROIX CENTRAL HIGH SCHOOL

Report Run Date: 03/11/2013 11:36 AM

Page 28 of 45



Class of 2005 Postsecondary Enrollment and Progress



SAINT CROIX CENTRAL HIGH SCHOOL

Report Run Date: 03/11/2013 11:36 AM

Page 29 of 45



Count of Class 2005 Postsecondary Enrollment and Progress

Total in the Class: 5

Academic Years	2005-06	2006-07	2007-08	2008-09	2009-10	2010-11	2011-12	2012-13
New to College	0	0	1	0	0	0	0	0
Retained	0	0	0	1	1	1	1	0
Returned After Stop Out	0	0	0	0	0	0	0	0
No Longer Enrolled & Not Graduated	0	0	0	0	0	0	0	0
Graduated	0	0	0	0	0	0	0	0
Not in NSC to Date	5	5	4	4	4	4	4	0

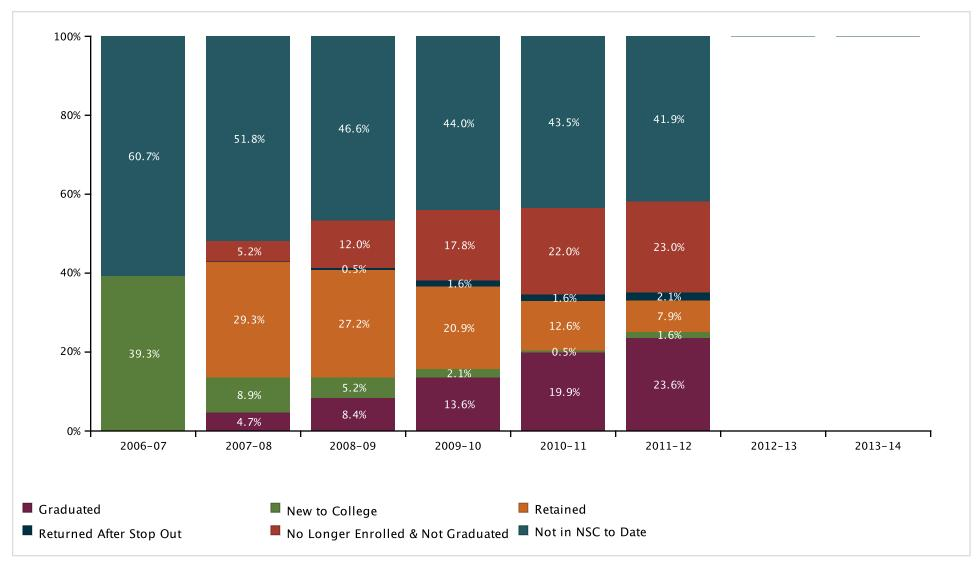
SAINT CROIX CENTRAL HIGH SCHOOL

Report Run Date: 03/11/2013 11:36 AM

Page 30 of 45



Class of 2006 Postsecondary Enrollment and Progress



SAINT CROIX CENTRAL HIGH SCHOOL

Report Run Date: 03/11/2013 11:36 AM

Page 31 of 45



Count of Class 2006 Postsecondary Enrollment and Progress

Total in the Class: 191

Academic Years	2006-07	2007-08	2008-09	2009-10	2010-11	2011-12	2012-13	2013-14
New to College	75	17	10	4	1	3	0	0
Retained	0	56	52	40	24	15	0	0
Returned After Stop Out	0	0	1	3	3	4	0	0
No Longer Enrolled & Not Graduated	0	10	23	34	42	44	0	0
Graduated	0	9	16	26	38	45	0	0
Not in NSC to Date	116	99	89	84	83	80	0	0

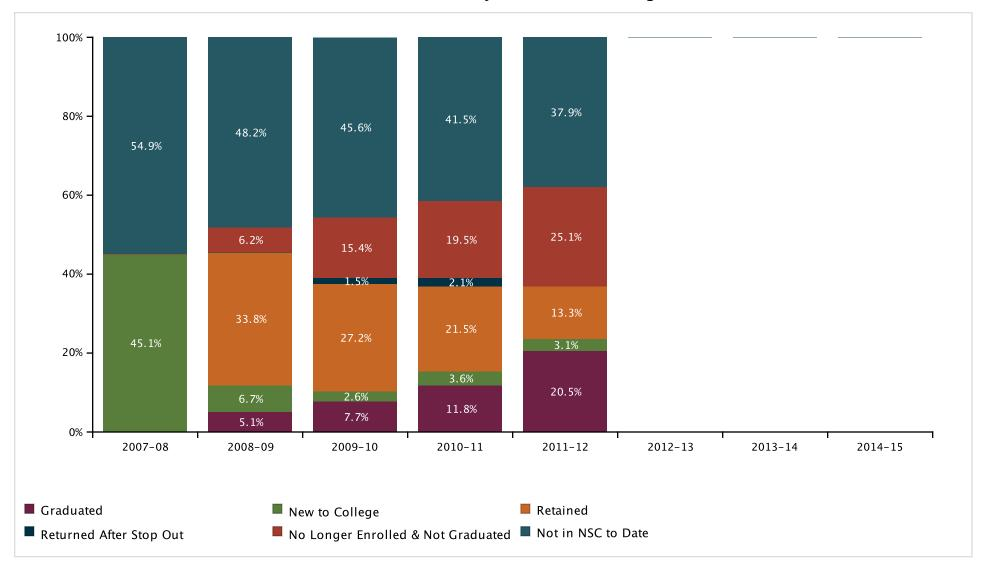
SAINT CROIX CENTRAL HIGH SCHOOL

Report Run Date: 03/11/2013 11:36 AM

Page 32 of 45



Class of 2007 Postsecondary Enrollment and Progress



SAINT CROIX CENTRAL HIGH SCHOOL

Report Run Date: 03/11/2013 11:36 AM

Page 33 of 45



Count of Class 2007 Postsecondary Enrollment and Progress

Total in the Class: 195

Academic Years	2007-08	2008-09	2009-10	2010-11	2011-12	2012-13	2013-14	2014-15
New to College	88	13	5	7	6	0	0	0
Retained	0	66	53	42	26	0	0	0
Returned After Stop Out	0	0	3	4	0	0	0	0
No Longer Enrolled & Not Graduated	0	12	30	38	49	0	0	0
Graduated	0	10	15	23	40	0	0	0
Not in NSC to Date	107	94	89	81	74	0	0	0

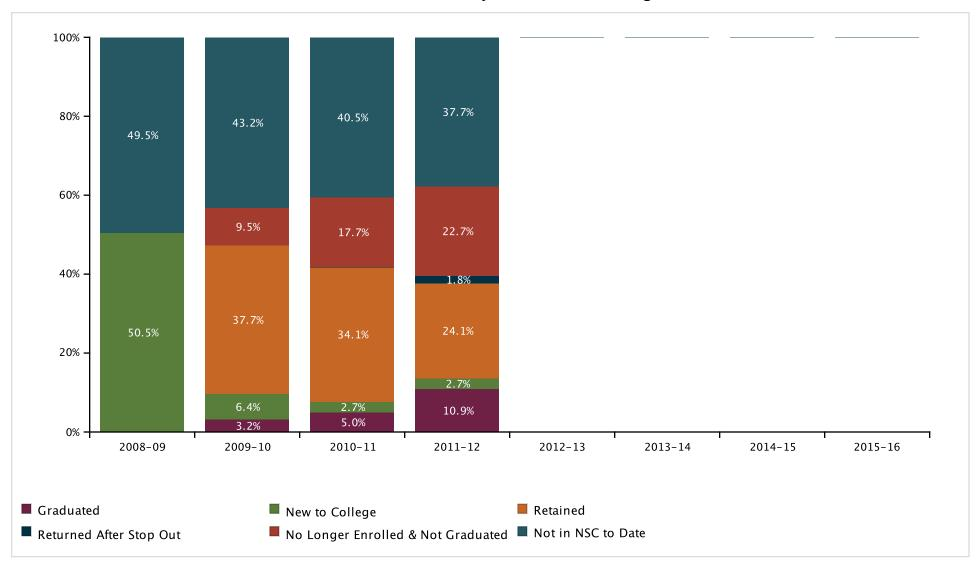
SAINT CROIX CENTRAL HIGH SCHOOL

Report Run Date: 03/11/2013 11:36 AM

Page 34 of 45



Class of 2008 Postsecondary Enrollment and Progress



SAINT CROIX CENTRAL HIGH SCHOOL

Report Run Date: 03/11/2013 11:36 AM

Page 35 of 45



Count of Class 2008 Postsecondary Enrollment and Progress

Total in the Class: 220

Academic Years	2008-09	2009-10	2010-11	2011-12	2012-13	2013-14	2014-15	2015-16
New to College	111	14	6	6	0	0	0	0
Retained	0	83	75	53	0	0	0	0
Returned After Stop Out	0	0	0	4	0	0	0	0
No Longer Enrolled & Not Graduated	0	21	39	50	0	0	0	0
Graduated	0	7	11	24	0	0	0	0
Not in NSC to Date	109	95	89	83	0	0	0	0

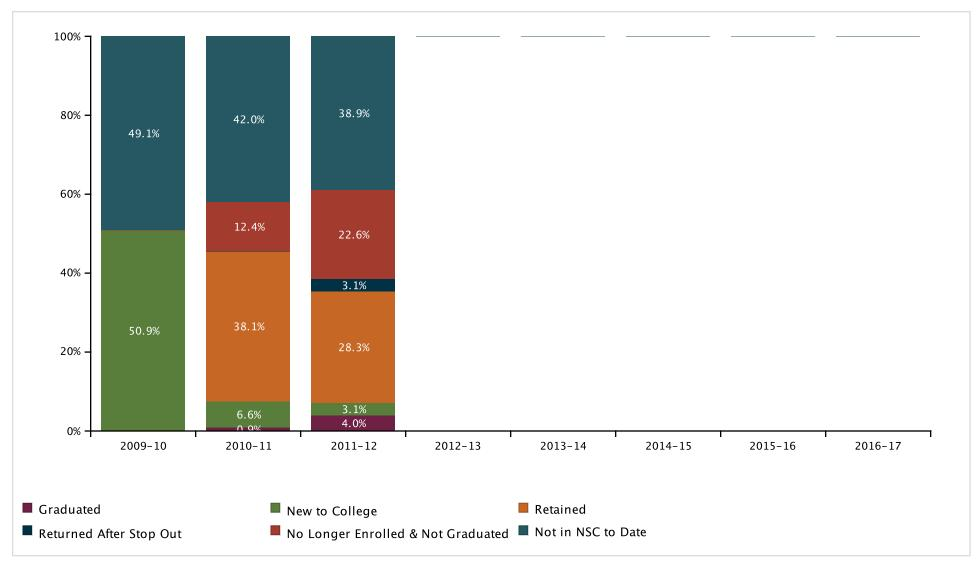
SAINT CROIX CENTRAL HIGH SCHOOL

Report Run Date: 03/11/2013 11:36 AM

Page 36 of 45



Class of 2009 Postsecondary Enrollment and Progress



SAINT CROIX CENTRAL HIGH SCHOOL

Report Run Date: 03/11/2013 11:36 AM

Page 37 of 45



Count of Class 2009 Postsecondary Enrollment and Progress

Total in the Class: 226

Academic Years	2009-10	2010-11	2011-12	2012-13	2013-14	2014-15	2015-16	2016-17
New to College	115	15	7	0	0	0	0	0
Retained	0	86	64	0	0	0	0	0
Returned After Stop Out	0	0	7	0	0	0	0	0
No Longer Enrolled & Not Graduated	0	28	51	0	0	0	0	0
Graduated	0	2	9	0	0	0	0	0
Not in NSC to Date	111	95	88	0	0	0	0	0

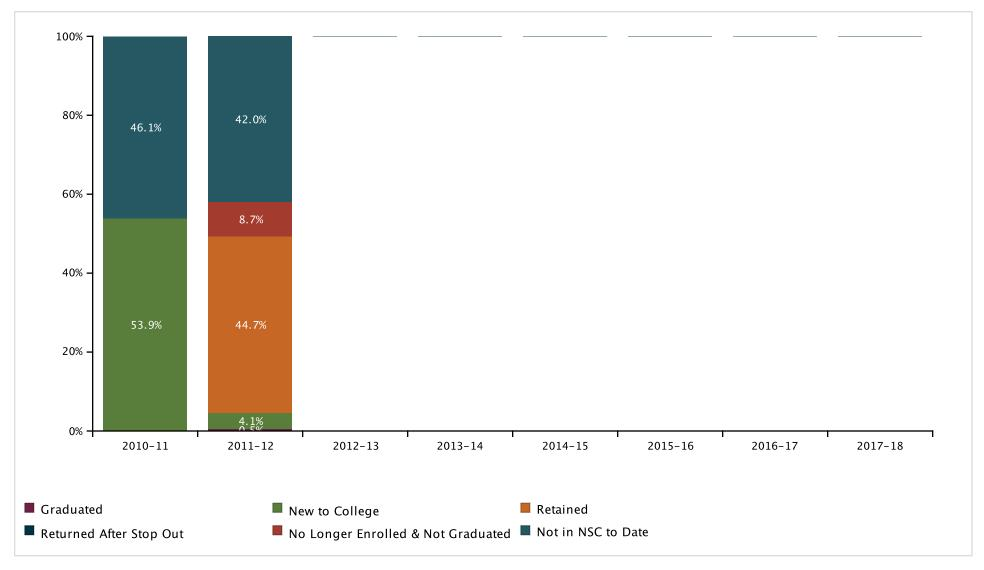
SAINT CROIX CENTRAL HIGH SCHOOL

Report Run Date: 03/11/2013 11:36 AM

Page 38 of 45



Class of 2010 Postsecondary Enrollment and Progress



SAINT CROIX CENTRAL HIGH SCHOOL

Report Run Date: 03/11/2013 11:36 AM

Page 39 of 45



Count of Class 2010 Postsecondary Enrollment and Progress

Total in the Class: 219

Academic Years	2010-11	2011-12	2012-13	2013-14	2014-15	2015-16	2016-17	2017-18
New to College	118	9	0	0	0	0	0	0
Retained	0	98	0	0	0	0	0	0
Returned After Stop Out	0	0	0	0	0	0	0	0
No Longer Enrolled & Not Graduated	0	19	0	0	0	0	0	0
Graduated	0	1	0	0	0	0	0	0
Not in NSC to Date	101	92	0	0	0	0	0	0

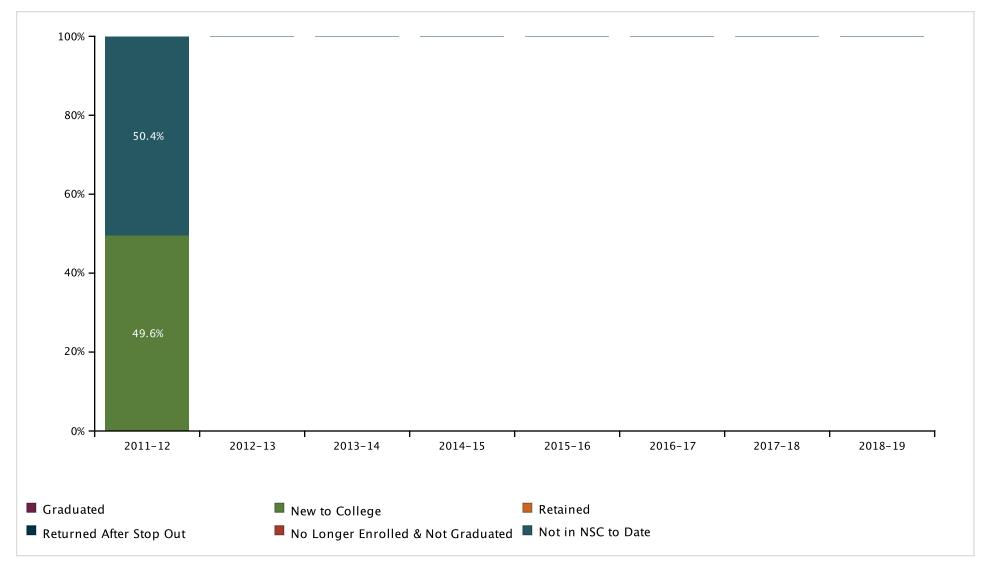
SAINT CROIX CENTRAL HIGH SCHOOL

Report Run Date: 03/11/2013 11:36 AM

Page 40 of 45



Class of 2011 Postsecondary Enrollment and Progress



SAINT CROIX CENTRAL HIGH SCHOOL

Report Run Date: 03/11/2013 11:36 AM

Page 41 of 45



Count of Class 2011 Postsecondary Enrollment and Progress

Total in the Class: 238

Academic Years	2011-12	2012-13	2013-14	2014-15	2015-16	2016-17	2017-18	2018-19
New to College	118	0	0	0	0	0	0	0
Retained	0	0	0	0	0	0	0	0
Returned After Stop Out	0	0	0	0	0	0	0	0
No Longer Enrolled & Not Graduated	0	0	0	0	0	0	0	0
Graduated	0	0	0	0	0	0	0	0
Not in NSC to Date	120	0	0	0	0	0	0	0

SAINT CROIX CENTRAL HIGH SCHOOL

Report Run Date: 03/11/2013 11:36 AM

Page 42 of 45



Most Common Institutions of Enrollment in the Fall Immediately following High School Graduation for All Classes by Number of Students

Name	Rank	State	Level	Туре	Total
UNIVERSITY OF THE VIRGIN ISLANDS	1	VI	4-year	Public	338
MONROE COLLEGE - NEW ROCHELLE	2	NY	4-year	Private	49
JOHNSON & WALES UNIVERSITY	3	RI	4-year	Private	27
BARRY UNIVERSITY	4	FL	4-year	Private	17
TEXAS STATE TECHNICAL COLLEGE - WACO	5	TX	2-year	Public	15
FLORIDA MEMORIAL UNIVERSITY	6	FL	4-year	Private	8
GANNON UNIVERSITY	7	PA	4-year	Private	8
SAINT AUGUSTINE'S UNIVERSITY	8	NC	4-year	Private	8
BETHUNE-COOKMAN UNIVERSITY	9	FL	4-year	Private	7
TUSKEGEE UNIVERSITY	10	AL	4-year	Private	7
LA ROCHE COLLEGE	11	PA	4-year	Private	6
SETON HILL UNIVERSITY	12	PA	4-year	Private	5
UNIVERSITY OF PHOENIX	13	AZ	4-year	Private	5
DEVRY UNIVERSITY - ORLANDO	14	FL	4-year	Private	4
BROWARD COLLEGE	15	FL	4-year	Public	3
LINCOLN UNIVERSITY	16	PA	4-year	Public	3
NORFOLK STATE UNIVERSITY	17	VA	4-year	Public	3
SAVANNAH STATE UNIVERSITY	18	GA	4-year	Public	3
UNIVERSITY OF MINNESOTA - CROOKSTON	19	MN	4-year	Public	3
VALENCIA COLLEGE	20	FL	2-year	Public	3
ALABAMA STATE UNIVERSITY	21	AL	4-year	Public	2
DEVRY UNIVERSITY	22	IL	4-year	Private	2
DEVRY UNIVERSITY - DECATUR	23	GA	4-year	Private	2
DEVRY UNIVERSITY - MIRAMAR	24	FL	4-year	Private	2
FLORIDA A&M UNIVERSITY	25	FL	4-year	Public	2

SAINT CROIX CENTRAL HIGH SCHOOL

Report Run Date: 03/11/2013 11:36 AM

Page 43 of 45



Appendix

Graphs (in order of appearance)	Description
Percent of Students Enrolled in College the Fall Immediately Following Graduation From High School (pp. 2-5)	Percentage of high school students who enrolled in a two- or four- year postsecondary institution in the fall semester immediately following graduation. The fall semester immediately following graduation is defined as any enrollment that occurs between August 15 and October 31.
Percent of Students Enrolled in College at Any Time During the First Year After High School (pp. 7-10)	Percentage of high school students who enrolled in a two- or four-year postsecondary institution in the academic year immediately following graduation. The first year after high school includes any enrollment that occurs between August 15 of the graduation year and August 14 of the following year.
Percent of Students Enrolled in College at Any Time During the First Two Years After High School (pp. 12-15)	Percentage of high school students who enrolled in a two- or four-year postsecondary institution in the academic year immediately following graduation. The first two years after high school includes any enrollment that occurs between August 15 of the graduation year and August 14 of the second year.
Percent of Students Enrolled in College the First year After High School Who Returned for a Second Year (pp. 17-20)	Percentage of students who remained enrolled in postsecondary education from the first year to the second year. Note: The graphs show the percentage of students who remained enrolled at any postsecondary institution, not retention at the same institution.
Percent of High School Class with a College Degree Within Six Years (pp. 22-25)	The six-year degree completion at two- and four-year institutions. Note: These graphs will only display for high school classes with at least six years of postsecondary enrollment data available. Only associate's, bachelor's, and advanced degrees are counted in these rates. Certificates are not included.
Time to College Graduation Within Six Years (p. 27)	This graph shows the time to first degree broken down by the number of academic years since the students graduated from high school.
Class of XXXX Postsecondary Enrollment and Progress (each class year is on its own page)	Progress of a single class of students through postsecondary education. Each segment of the bar chart corresponds to one of the following definitions: GRADUATED: Student has completed an associate's, bachelor's or higher degree (certificates are not included). Once a student is counted as a graduate, he or she is not counted again elsewhere in the report. A graduated record is reported before all other possible categories (e.g. New to College, Retained, etc.) NEW TO COLLEGE: First year that the student was found in the Clearinghouse database. RETAINED: Student was enrolled during the previous year and continues to be enrolled in the current year. The graphs show the student's continued enrollment at any postsecondary institution, not retention at the same institution. RETURNED AFTER STOP OUT: Student was enrolled, did not appear in postsecondary education the following year, and reappeared in a year thereafter. NO LONGER ENROLLED & NOT GRADUATED: Student was enrolled in postsecondary education, but currently is not and there is no record of completion. NOT IN NSC TO DATE: Student was not found in the Clearinghouse database. (Note: Institutions that participate in the Clearinghouse represent more than 93% of the nation's two- and four- year postsecondary enrollment. Students who are enrolled in postsecondary institutions that do not participate in the Clearinghouse are not in the Clearinghouse database.
Most Common Institutions of Enrollment in the Fall Immediately Following Graduation from High School for All Classes by Number of Students	List of the postsecondary institutions where students are most likely to enroll first after they graduate high school.

SAINT CROIX CENTRAL HIGH SCHOOL

Report Run Date: 03/11/2013 11:36 AM

Page 44 of 45



Term	Definition
High School Class (labeled by graduation year)	Includes all students who graduated high school between September 1 of the previous year and August 31 of the graduation year.
Academic Year	Defined as any collegiate enrollment that occurs between August 15 of one year and August 14 of the following year.
Institutional Level	Indicates the level of degree predominantly offered by the institution (i.e. two-year or four-year).
Institutional Type	Indicates whether the institution is controlled publically or by a private entity.
Institutional Location	Indicates if an institution is in-state or out-of-state based on the comparison between the states where the institution and the high school are located.

t

SAINT CROIX CENTRAL HIGH SCHOOL

Report Run Date: 03/11/2013 11:36 AM

Page 45 of 45

